



# Manwood Lodge & Holly Cottage Sandown Road, Sandwich, Kent CT13 9LA

Of interest to developers and private purchasers. A substantial Art Deco property together with an adjoining cottage for modernisation and/or development.

Sandwich station 0.7 miles (London St Pancras from 89 minutes), Deal 6 miles, A2 9 miles, Canterbury 14 miles

#### Manwood Lodge:

Reception hall | Drawing room | Sitting room Family room Garden room | Dining room | Study Reception room | Kitchen | Larder | Laundry room | 4 Cloakrooms | 14 Bedrooms | 3 Shower rooms | 2 Bathrooms | 2 Washrooms | Garden Parking area | EPC rating D

#### Holly Cottage:

Reception hall | Sitting room | Kitchen/breakfast room | Cloakroom | 3 Bedrooms | Shower room Store room | Garage| Garden | EPC rating E

In all about 1.3 acres

### Manwood Lodge

Manwood Lodge is a substantial Art Deco house formerly the boys' boarding house for the adjacent Sir Roger Manwood's School. In need of renovation, this handsome and impressive building has retained many original features.

The lofty ground floor reception hall has double doors opening onto the grand central drawing room, with rich mahogany wall panelling, feature fireplace. Further double doors lead from the drawing room into the sunny garden room, which opens onto the grounds and enjoys a charming view across the original formal

pond. Adjacent to the drawing room is a turret, also with wooden wall panelling, which houses the staircase.

The bright sitting and family rooms are situated either side of the drawing room, both with tall, decorative coved ceilings, high skirting boards and wide arched bay windows; the sitting room also has a feature fireplace and double doors to the garden. An additional front aspect reception room is next to the sitting room.

The dining room has a bay window with doors to the rear garden, whilst the kitchen wing benefits from both a larder and a separate utility space. A study, two cloakrooms and a further washroom and store complete the accommodation on this level. There is also a secondary staircase to the first floor.

The first floor landing has wood-panelling to dado height and gives access to nine of the bedrooms, some of which have original fireplace surrounds and built-in storage. Four bath/shower rooms and a cloakroom serve these bedrooms.

The second staircase rises again to the secondfloor level, which houses five further characterful bedrooms, a bathroom, a washroom and a cloakroom

### **Holly Cottage**


Originally the gate house to Manwood Lodge, Holly Cottage has a similar architectural style to the main house.


Utilised as the boys' study/recreation centre, the house needs complete modernisation and/or re-modelling.

There are three bedrooms and a bathroom on the first floor and a reception room, kitchen and cloakroom on the ground floor.























#### Outside

Manwood Lodge has extensive private gardens and a large parking area to the front.

The principal gardens are to the rear of the house with wide lawns and a range of established, mature trees and formal hedges. The decorative formal pond adds elegance, with its stone pillars and variety of plants surrounding.

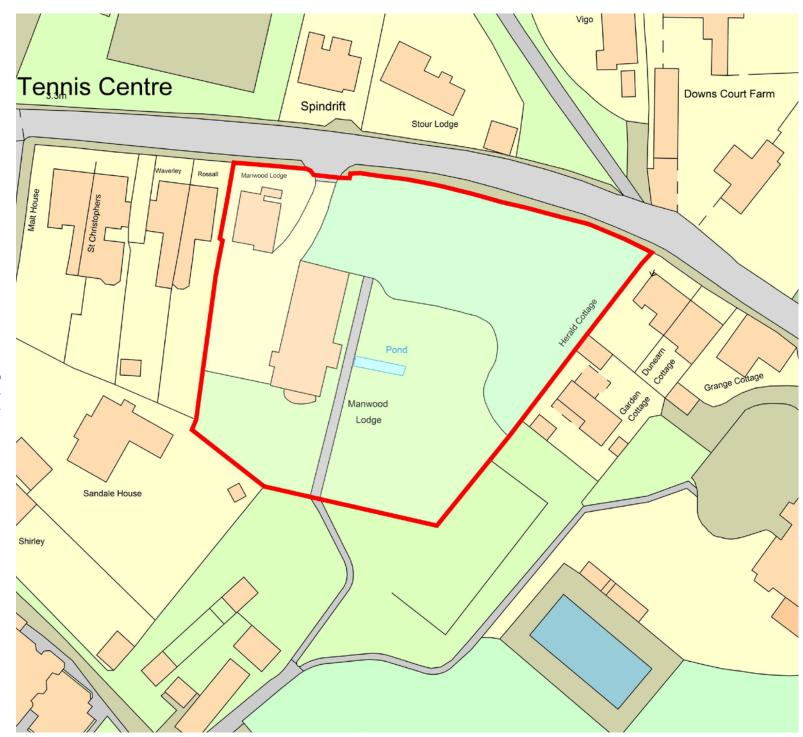
Holly Cottage has a small private garden to the front and a garage.

#### Location

Long held as one of the finest medieval towns in England, Sandwich has all that one would expect of a thriving and prosperous town, and the property has easy access to a wide range of shops, schools and cultural attractions, both locally and in the nearby towns of Deal and Canterbury.

Being close to the coast and Pegwell Bay National Nature Reserve, there is ample scope to enjoy the surrounding area. There are numerous quality golf courses, including Royal St George's.

The local station offers High-Speed connections to London, and the A256 joins the A2/M2 and M20/A20 at Dover. There is good access to the Continent.





The position & size of doors, windows, appliances and other features are approximate only.

\_\_\_\_\_ Denotes restricted head height

© ehouse. Unauthorised reproduction prohibited. Drawing ref. dig/8509744/JHU



The position & size of doors, windows, appliances and other features are approximate only. © ehouse. Unauthorised reproduction prohibited. Drawing ref. dig/8509748/SS

#### **Directions**

From Canterbury: Follow the A257 towards Sandwich, passing through Littlebourne and Wingham. At the roundabout continue straight onto Ash Road. Continue onto Strand Street. At The Bell hotel turn right and then immediately left into Upper Strand street. At the end of the road turn right and follow the road around to the left onto Sandown Road. The property will be found on the right after about 0.2 of a mile, shortly after passing the Sandwich Lawn Tennis Club on the left.

#### General

Guide Price: £1,495,000

**Local Authority:** Dover District Council **Services:** All mains services; gas heating

Council Tax:

Manwood Lodge – Band D Holly Cottage – Band C

**Mobile coverage/broadband**: Information can be found here https://checker.ofcom.org.uk/en-

gb/mobile-coverage **Tenure:** Freehold

**Planning:** Prospective purchasers should make their own enquiries of Dover District Council.

## Canterbury

2 St Margaret's Street, Canterbury, Kent CT1 2SL

### 01227 473700

canterbury@struttandparker.com struttandparker.com



f/struttandparker

Over 45 offices across England and Scotland, including Prime Central London



IMPORTANT NOTICE: Strutt & Parker gives notice that: 1. These particulars do not constitute an offer or contract or part thereof. 2. All descriptions, photographs and plans are for guidance only and should not be relied upon as statements or representations of fact. All measurements are approximate and not necessarily to scale. Any prospective purchaser must satisfy themselves of the correctness of the information within the particulars by inspection or otherwise. 3. Strutt & Parker does not have any authority to give any representations or warranties whatsoever in relation to this property (including but not limited to planning/building regulations), nor can it enter into any contract on behalf of the Vendor. 4. Strutt & Parker does not accept responsibility for any expenses incurred by prospective purchasers in inspecting properties which have been sold, let or withdrawn. 5. We are able to refer you to SPF Private Clients Limited ("SPF") for mortgage broking services, and to Alexander James Interiors ("AJI"), an interior design service. Should you decide to use the services of SPF, we will receive a referral fee from them of 25% of the aggregate of the fee paid to them by you for the arrangement of a mortgage and any fee received by them from the product provider. Should you decide to use the services of AJI, we will receive a referral fee of 10% of the net income received by AJI for the services they provide to you. 6. If there is anything of particular importance to you, please contact this office and Strutt & Parker will try to have the information checked for you. Photographs taken July 2022. Particulars revised March 2025. Strutt & Parker is a trading style of BNP Paribas Real Estate Advisory & Property Management UK Limited







